

# SAFETY PROTOCOLS

#### **Battery Charging**

- No charging of personal electronics in staterooms when unoccupied
- Staff will unplug any devices they find plugged in when servicing your stateroom
- Only charge camera equipment at designated charging stations and not in your stateroom
- Only charge Lithium-ion batteries at outside charging stations and not inside the yacht
- All charging stations will be unplugged when guests go to bed

#### **Stateroom Orientations**

- A staff member will show you to your stateroom and provide an orientation including:
  - Pointing out smoke detectors
  - Showing the main escape route and explain how to reach the Muster Station
  - Showing the secondary escape route including water-tight doors or escape hatches
  - Showing where the two nearest fire extinguishers are and instructions on how to use them
  - When the Welcome Briefing will be held
- The safety systems presented will be reviewed again in the Welcome Briefing.

#### Life Jackets

- Are located in your stateroom
- Extras are located at Muster Station
  - If alarm sounds Do NOT return to your stateroom. Use a Muster Station extra.

#### **Smoke Detectors**

All devices are serviced every six months

- Test power source
- Replace batteries (for battery operated units)
- Test smoke sensors using canned smoke or smoke matches

#### **Smoking**

- Is only allowed in designated area
- Smoking Area: rear of the sundeck

#### Night Safety Watch

- Night Safety Watch is a staff member or on-duty night watchman awake and performing duties while others sleep from 10 PM to 6 AM
  - If yacht is traveling at night, then several staff members are up driving and walking around to check systems throughout the yacht.
- Night Safety Watch Duties Include:
  - Conducting regular rounds throughout the yacht
  - Monitoring yacht systems and anchorage
  - Ensuring all charging stations are unplugged
  - Ensuring all emergency exits are accessible

### \* Safety Comes First \*

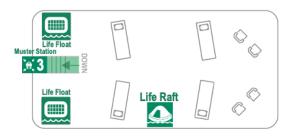
If something feels wrong,

#### Don't Wait!

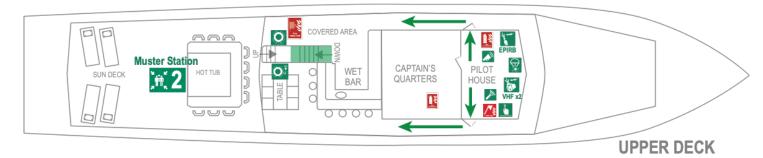
Tell one of the staff immediately.

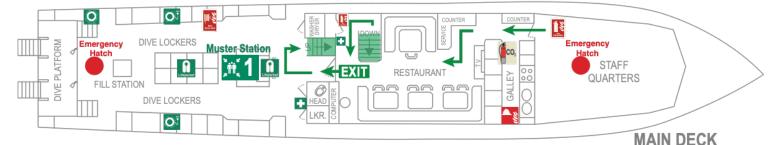


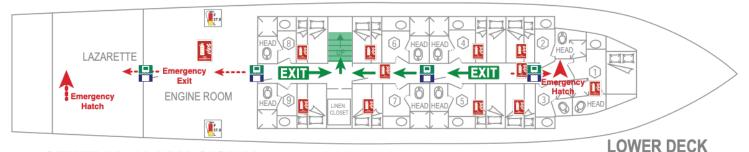
Roatan Aggressor



MOON DECK







#### **GENERAL ALARM SIGNAL:**

In the event of an emergency, the following signal will be sounded on the ship's horn: Seven short blasts followed by one long blast.



Muster Station



Life Raft



Life Jacket



Life Ring



**General Alarm** 



Fire Extinguisher



**Fire Hose** 



Watertight Door

## Actions To Take Upon Hearing The General Alarm Signal:

- Proceed directly to Muster Station #1
- · Assist those who need help
- Follow the instructions of staff members
- DO NOT return to your cabin to collect your property
- If Primary Exit is blocked, use the Secondary Exit as marked in the plan.









STARBOARD rev: 200518



## **SAFETY SUMMARY**

### **Standard Operating Procedures**

Safety is our top priority. All Aggressor destinations operate according to their brand's Standard Operating Procedures (SOP) manual. These standards ensure a consistent experience for our guests and written instructions for training of staff, regardless of their location. The SOP also specifies the safety equipment required for the destination and emergency drills. Drills are conducted regularly for staff training. For some drills, we may invite you to participate with us!

### Roatan Aggressor Safety Summary:

(\$\$ = available for additional fee)

	Notes
<b>√</b>	Conducted before 1st dive
<b>√</b>	Two compressors
✓	\$\$ Membrane System
<b>√</b>	\$\$ for 100 cu/ft (15L) Per regulations
	Notes
✓	Central Alarm System
✓	
<b>√</b>	Stored at Muster Station
✓	Two – self deploying w/ hydrostatic releases
	Notes
<b>√</b>	
<b>√</b>	
	Notes
<b>√</b>	Notes
✓ ✓	Notes
✓ ✓ ✓	Notes  3 Portable
✓ ✓ ✓	
✓ ✓ ✓ ✓	3 Portable
✓ ✓ ✓ ✓	3 Portable  Notes
	✓ ✓ ✓ ✓ ✓ ✓ ✓

GENERAL		Notes
CCTV System	<b>✓</b>	
Environmental Care / Sustainability	✓	See Green the Fleet.
Marked Emergency Exits	<b>✓</b>	
Mobile Phone (cellular)	<b>√</b>	When in range of shoreline
Night Watch	<b>✓</b>	10 PM to 6 AM
Satellite Phone		
Smoking Permitted	✓	In designated areas only
Welcome & Safety Briefing	<b>√</b>	1st Night
Wi-Fi / Internet / Email	<b>√</b>	Partial – See cellular
STAFF		Notes
STAFF Social Responsibility / Care	<b>✓</b>	Notes
	✓ ✓	Notes
Social Responsibility / Care	✓ ✓ ✓	Notes
Social Responsibility / Care First Aid Training	✓ ✓ ✓	Notes
Social Responsibility / Care First Aid Training Firefighting Training	\frac{1}{\sqrt{1}}	
Social Responsibility / Care First Aid Training Firefighting Training YACHT	\frac{1}{\sqrt{1}}	Notes
Social Responsibility / Care First Aid Training Firefighting Training  YACHT  Dry Dock Refurb. Program	\frac{1}{\sqrt{1}}	Notes Every 24 months
Social Responsibility / Care First Aid Training Firefighting Training  YACHT  Dry Dock Refurb. Program Engines	\frac{1}{\sqrt{1}}	Notes Every 24 months
Social Responsibility / Care First Aid Training Firefighting Training  YACHT  Dry Dock Refurb. Program  Engines  Single Side Band Radio	\frac{1}{\sqrt{1}}	Notes Every 24 months Two main drive engines